

# Market Outlook -Q2 2022 Update

**May 2022** 

# **Market Outlook - May 2022**

Since the start of the year, global financial markets have been in tailspin. The year began with global markets rotating aggressively from growth to value companies, as investors attempted to adjust to a higher interest rate environment. Selling pressure in interest rate and fixed income markets has been unrelenting. We have also dealt with the Russian Ukraine war, food shortages, China lockdowns and supply chain disruptions, among other issues.

Global markets and the news flow associated with them seem to be running at an ever-increasing rate. In fast moving environments like these, we find it effective to expand the assessment timeframe, review new information and data at hand, and then ascertain how this new information may impact our market outlook.

First let's start with an assessment of the notable events which have occurred since the start of the year.



#### Russian war

Aside from the tragic loss of human life, the war in Ukraine has numerous and far-reaching consequences for financial markets. The major focus for us has been on grain, gas and oil markets. Due to the severe sanctions placed on Russian resource exports, the already tight global supply of these commodities has accelerated since the start of the year.

This acceleration has driven the price of these commodities higher, which will result in increased input costs for producers over the upcoming months. In this situation, the producer can then either absorb these costs (which reduces profit margins and their ability to grow) or pass the additional cost onto the consumer which would increase inflation and reduce affordability.

This event has and will impact both inflation and growth prospects negatively.



#### **Fed pivot**

Communication from the Fed earlier this year continued with the narrative that inflation was transitory, and that they expect it to pass as supply chains eased. Since then, supply chains have tightened further, and US inflation has accelerated. This has forced the Fed to pivot. They now think inflation is a problem and have recognised they need to do whatever it takes to get it under control.

On numerous occasions, the Fed has mentioned that they need to level out the supply/demand equation. Since the Fed has limited influence over the supply side of the economy, they must target demand destruction to achieve their goals. This ultimately means a reduction in asset prices (property, equities, venture capital etc) is inevitable.

This event has and will impact growth prospects negatively and should impact inflation positively.

# Market Outlook - May 2022 cont.



#### China lockdown

As a result of their zero COVID policy, cities across China continue to be plunged into strict lockdowns as new COVID cases emerge. This has weakened Chinese demand for metals, energy, agriculture, and consumer products. These lockdowns will continue unless China pivots away from their zero COVID policy. This is difficult as the COVID-19 vaccine presently in use across China has low efficacy and wears off relatively quickly.

This event impacts growth prospects and has an inconclusive impact on the inflation outlook.



#### **Bond sell-off**

Bonds have been selling off consistently since the start of the year. So far, the Bloomberg Global-Aggregate Total Return Index is down -12.44%\*. The previous worst year was 1999, where the index declined by -5.17%. This sell-off has meant coupon rates on these bonds have appreciated swiftly. Not only are there implications for companies and their profit levels, but investor positioning is also having to unwind years of bond allocations due to this new environment. Although the move seen so far is statistically significant, the lack of capitulation or acceleration tells us it is far from over.

This event impacts the growth outlook negatively. \*09/05/22

#### Outlook

In our view, the Fed has started to increase rates far too slowly. It has meant that inflation has run out of control, and they are now in a pickle. In the US, affordability is one of the largest political sticking points, and

with there being a mid-term election in November, they must show that they are aggressively attempting to control inflation. Unfortunately, as we have seen from other periods in time where inflation has run rampant (1970's), raising interest rates is not a solution that has a short-term impact on inflation.

It took the Fed two attempts to control inflation in the 1970's. The first time between 1973 and 1975 CPI rose from 4% to 12%, while the Federal Funds rate rose from  $\sim$ 3% to  $\sim$ 13.5%. The second occasion was between 1977 and 1980, where inflation rose from 6% to 14%. This time the Fed was forced to raise rates from  $\sim$ 4% to  $\sim$ 20%.

Inflation only returned to below 6% approximately 10 years after they first started to increase rates. On both occasions policy responses caused recessions and significant volatility in financial markets, as investors rapidly repriced growth outlooks.

Through the above assessment process, we can see that many of these events have impacted both growth and inflation negatively. One of our core themes for 2022 was 'inflation'. We have now experienced numerous extraneous events this year which will make inflation even more difficult to control. Because of this, have adjusted our market outlook for the next 12 months.

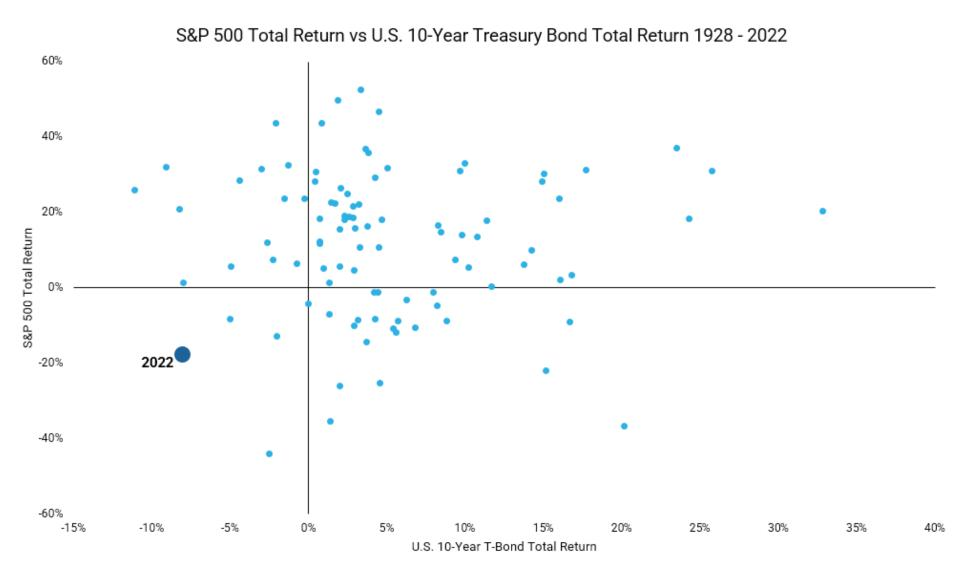
Previously, we were <u>overweight equities</u>, <u>underweight fixed income</u>, <u>overweight commodities</u>, and <u>neutral weight to currencies</u>.

After these events, we have now pivoted to be <u>underweight equities</u>, <u>underweight fixed income</u>, <u>overweight commodities</u> and have a <u>neutral</u> <u>weighting to currencies</u>.

The rest of this document is our outlook in charts.

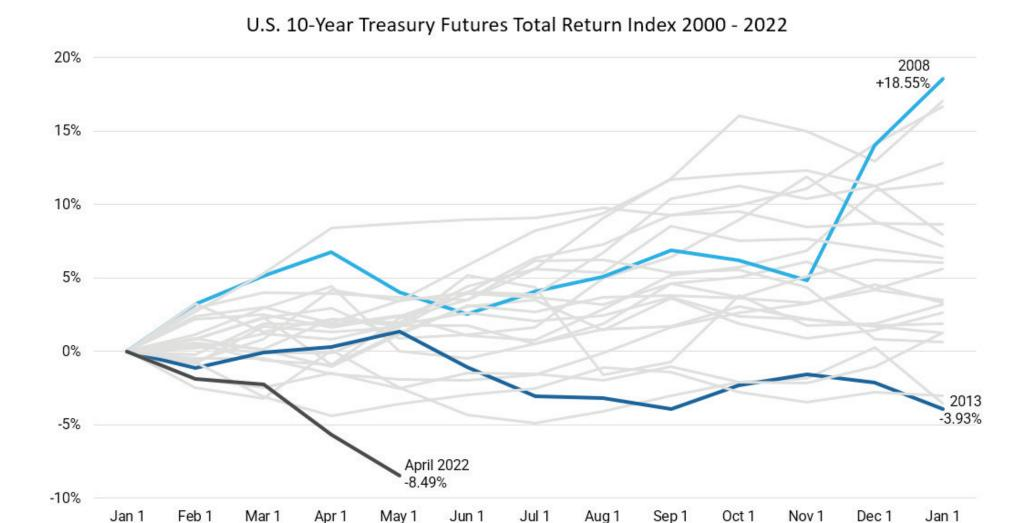
## Historically a very challenging time

Both stocks and bonds have underperformed this year. Numerous factors such as the Russia Ukraine War, the Fed pivot, out of control inflation, and supply chain issues have all contributed to this poor start.



#### **Bond markets have had the worst start in over 20 years**

The Fed pivot has meant bond markets have gone through a period of poor performance as the US Federal Reserve attempts to tackle inflation head on. Raising interest rates has been their first port of call.



Past performance is not a reliable indicator of future performance. All figures are calculated after fees and before any applicable tax.

Monthly Year-To-Date Total Returns

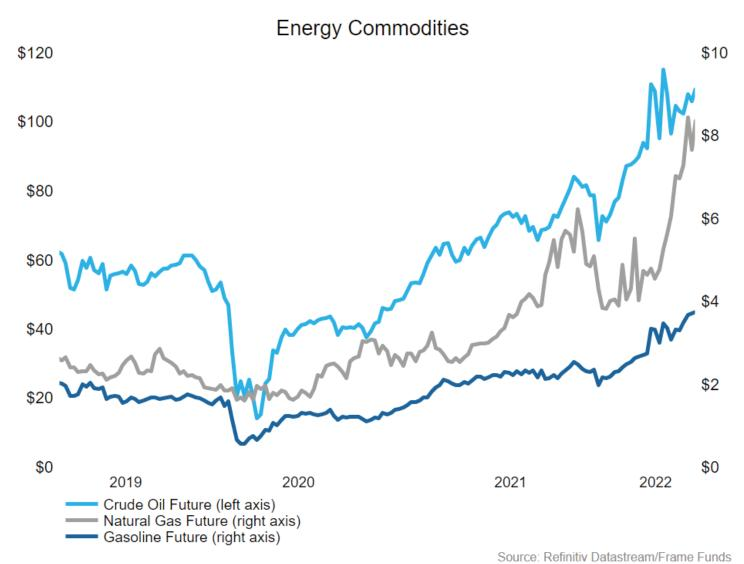
#### **Russia Ukraine War**

The War in Ukraine has added pressure to an already tight supply chain for global commodities. Russia produces a signficant amount of commodities consumed by the global market.

	Unit	Russia Production	% of Global	% of ex - China
Energy				
Oil	million barrels/day	11	11%	12%
Natural Gas Exports	billion cubic metres	250	6%	6%
Thermal Coal Exports	million tonnes	149	15%	15%
Base Metals				
Copper	kiloton	900	4%	7%
Aluminium	kiloton	4000	6%	13%
Nickel	kiloton	164	6%	8%
Zinc	kiloton	200	2%	3%
Ferrous Metals				
Steel	million tonnes	70	4%	7%
Iron Ore	million tonnes	150	6%	8%
Platinum Group Metals				
Palladium	thousand ounces	303	44%	44%
Platinum	thousand ounces	644	10%	10%
Agricultural				
Wheat Exports	million tonnes	32	18%	-
Corn Exports	million tonnes	4	2%	-

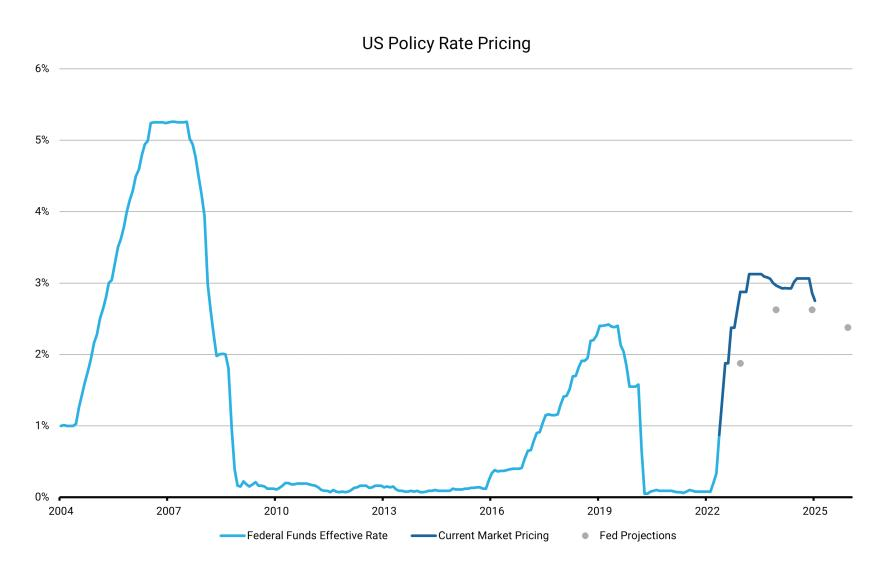
#### **Russia Ukraine War cont.**

The War has had a significant impact on the global energy complex. Europe was one of the largest buyers of Russian oil and gas, and have now had to find supply elsewhere.



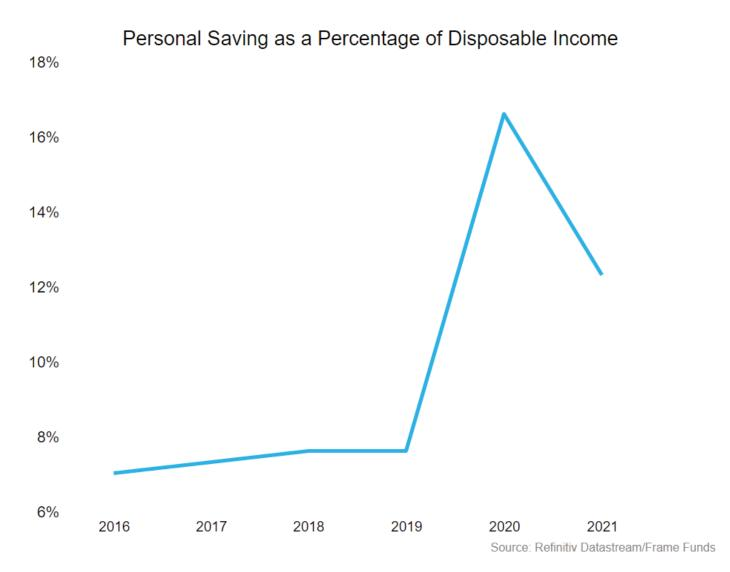
## **US interest rates have a long way to go**

The Fed has only just started increasing interest rates. Considering the current rate of inflation, they still have a long way to go. Currently, the market is pricing in interest rates at approximately 3% by the end of 2023.



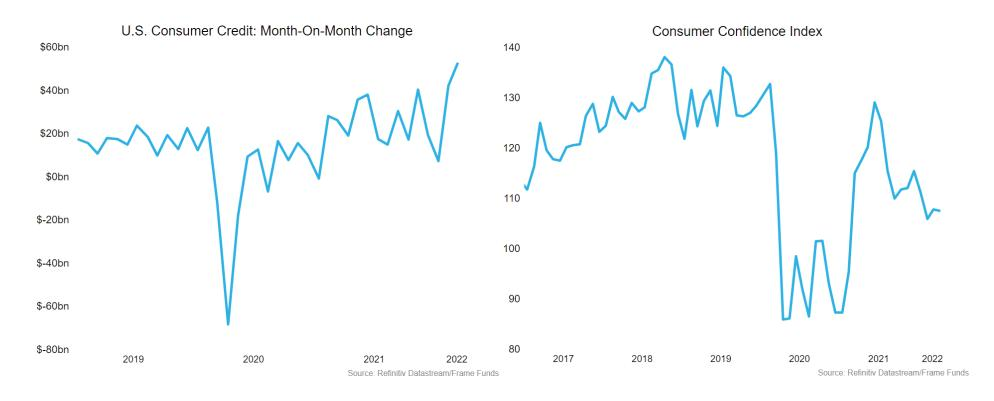
## **US personal savings reverting**

The US personal savings rate has started to revert to the mean, as the significant stimulus packages launched during the COVID induced lockdowns wash out.



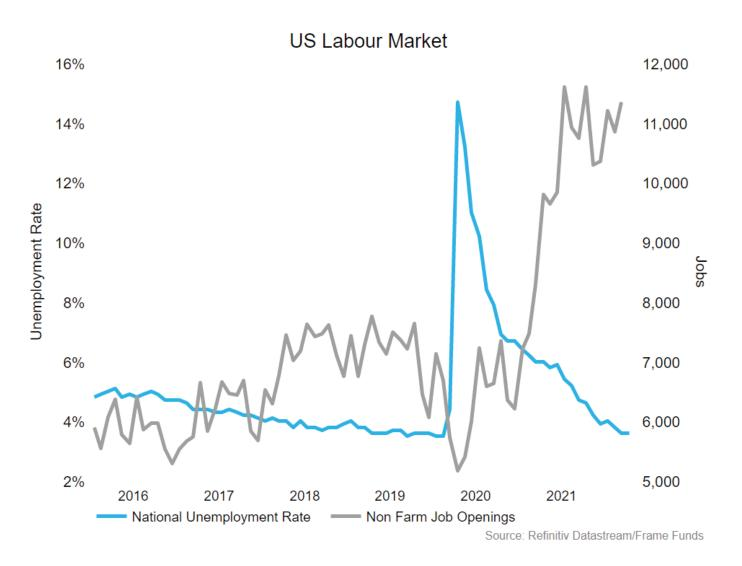
## Consumer credit increasing, consumer confidence declining

As US personal household savings decline, consumer credit has begun to increase. Expanding credit and household debt has meant consumer confidence has started to roll over.



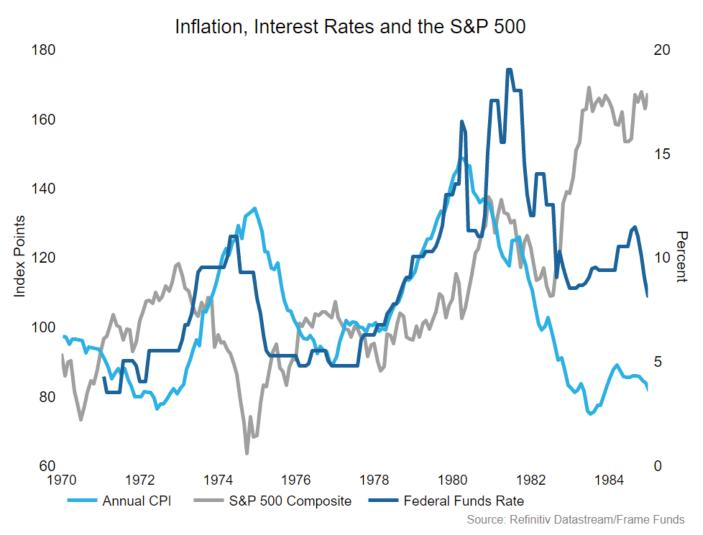
## Numerous job openings, not enough people to fill them

The current level of job openings has rarely been seen in history. With the national unemployment rate at record lows, the US Federal Reserve needs to try and cool the corporate demand side of growth.



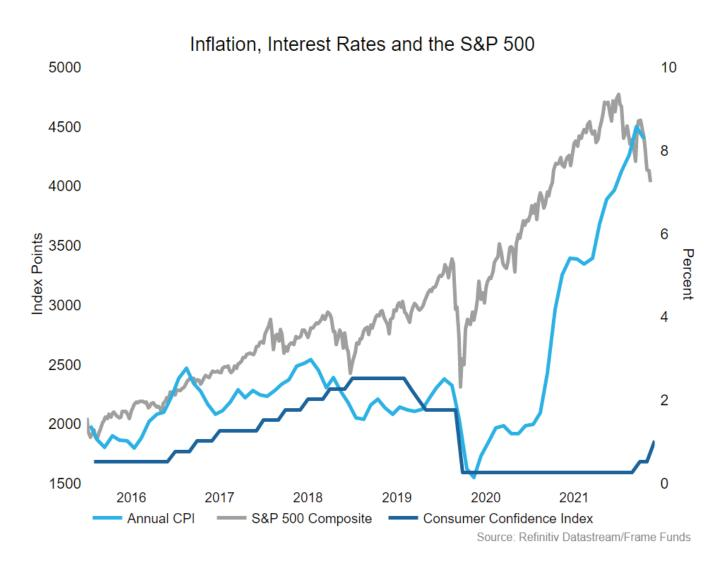
#### 1970s provides a good insight

Although no two periods in financial markets are the same, the 1970s period of high inflation does provide an insight into how long it took for the US Federal Reserve to control inflation. From start to finish, it took approximately 10 years for inflation to drop back below 6%.



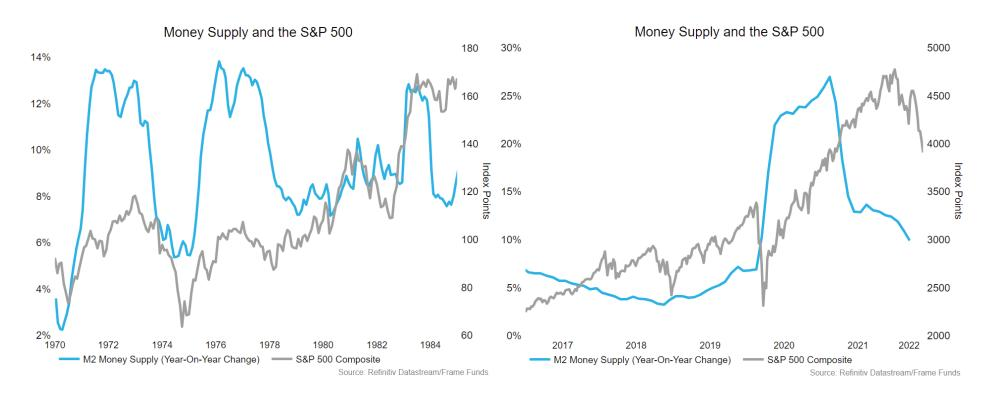
## The current cycle may be only just beginning

As we saw in the 1970s, interest rate increases struggle to contain inflation in the short term. Only when demand destruction occurs (reverse wealth effect), does inflation begin to subside.



## Follow the money

The rule for the last decade has been to not fight the Fed. As the central bank embarks upon a tightening cycle that promises to reduce liquidity and dampen financial conditions, it seems appropriate to remember - "Don't fight the Fed".



## **Disclaimer**

This information is prepared by Frame Funds Management Pty Ltd (ABN 51 608 862 442, CAR No. 123 9068) (Frame Funds, we or us) for general information purposes and must not be construed as investment advice. These materials are not to be distributed and must not be copied, reproduced, published, disclosed or passed to any other person at any time without the prior written consent of Frame Funds. Primary Securities Ltd (ABN 089 812 635, AFSL No. 224 107) (Primary) is the Trustee of, and issuer of units in the Frame Long Short Australian Equity Fund & the Frame Futures Fund (Funds) and is the Responsible Manager and issuer of units in the Primary Investment Board - Class V - Frame Long Short Australian Equity Fund.

This material does not constitute an offer or inducement to engage in an investment activity nor does it form part of any offer or invitation to purchase, sell or subscribe for in interests in any type of investment product or service. This material does not take into account your investment objectives, financial situation or particular needs. You should read and consider any relevant offer documentation applicable to any investment product or service and consider obtaining professional investment advice tailored to your specific circumstances before making any investment decision. Any trademarks, logos, and service marks contained herein may be the registered and unregistered trademarks of their respective owners. Nothing contained herein should be construed as granting by implication, or otherwise, any licence or right to use any trademark displayed without the written permission of the owner. Statements contained in this material that are not historical facts are based on current expectations, estimates, projections, opinions and beliefs of Frame Funds. Such statements involve known and unknown risks, uncertainties and other factors, and undue reliance should not be placed thereon. Additionally, this material may contain "forward-looking statements". Actual events or results or the actual performance of a Frame Funds financial product or service may differ materially from those reflected or contemplated in such forward-looking statements. Certain economic, market or company information contained herein has been obtained from published sources prepared by third parties. While such sources are believed to be reliable, neither Frame Funds or any of its respective officers or employees assumes any responsibility for the accuracy or completeness of such information.

No person, including Frame Funds, has any responsibility to update any of the information provided in this material. The information in this document is current as at the date specified and is subject to change.

© 2020 Frame Funds Management Pty Ltd. All Rights Reserved

# Contact

#### Frame Funds Management Pty Ltd

Ph: +61 2 8668 4877

Email: investors@framefunds.com.au

Address: S25, L6, 58 Pitt Street

Sydney, NSW, 2000

Website: www.framefunds.com.au

